

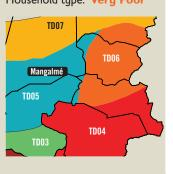
Key parameters impacted

Livelihood zones	Key parameter	Baseline (in CFA)	Current year (in CFA)
TD05 (Guera)	128,554	39,725	-69%
TD08 Lac (Fouly)	319,736	69,658	-78%
BEG Sud	120,960	58,150	-52%

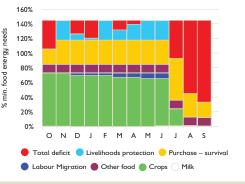


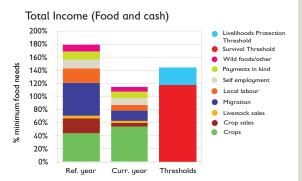
Household and Seasonal Impacts

District: MANGALMÉ Livelihood Zone: MAN Household type: Very Poor

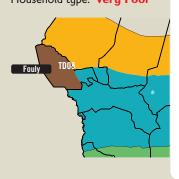


Seasonal Expenditure (Food and cash)

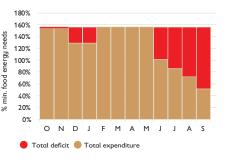




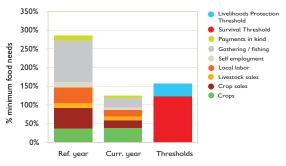
District: FOULY Livelihood Zone: LAC Household type: Very Poor



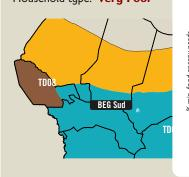
Seasonal Expenditure (Food and cash)



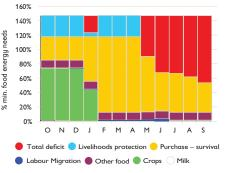
Total Income (Food and cash)



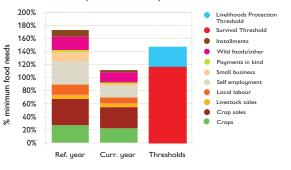
District: **BEG Sud** Livelihood Zone: **MSR** Household type: **Very Poor**



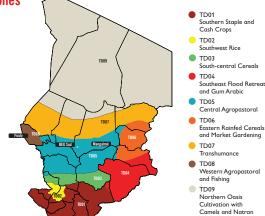
Seasonal Expenditure (Food and cash)



Total Income (Food and cash)



Livelihood Zones



What is **HEA**

- Household Economy Analysis is a livelihoods-based framework for analyzing the way people obtain access to the things they need to survive and prosper.
- HEA consists of a baseline profile of household economics, complemented by Outcome Analyses that measure the impacts of different shocks on those household economics.
- The impacts are measured in relation to how households can acquire the food and cash they need to meet a Survival Deficit* or Livelihoods Protection threshold**.
- * Survival deficit: minimum cost to access 2100 kcals in food and costs associated with the preparation and consumption of that food, along with water needs. Households below this threshold need humanitarian assistance to survive.
- ** Livelihoods protection threshold: income required to sustain current livelihoods activities and access to basic services. Households below this threshold have eroded resilience and need assistance to protect livelihoods.

